

# Open Data Platform and state of play of implementation of INTERREG programmes

**David Alba DG REGIO Evaluation and European Semester Unit** 





#### **Outline**

- 1. Overview and presentation of the new open data platform
- 2. Online demonstration
- 3. Facts and figures on the state of play of implementation





#### Why do we need open data

- Changing political context
  - Strong need on justifying expenditure
  - Cohesion policy debate
  - Strong need to engage the citizens
- Changing technological context
  - Big data (more data and more capacity)
  - Demand for instant access and availability





#### Why do we need open data

- Overall this generates
  - Demand for proof of performance of the policy
  - Demand for easily readable and understandable information even more than before in order to steer public debate!





#### Who are the intended users?

- Citizens
- Journalists
- Researchers (Evaluators)
- MS administrations, EU Institutions
- Policy makers





#### Where the data comes from

- Managing Authorities update financial information to SFC 3 times a year + AIR
- Open data platform uses data from SFC
- Data quality issues are more visible it is very important to ensure that data is correct when uploaded to SFC





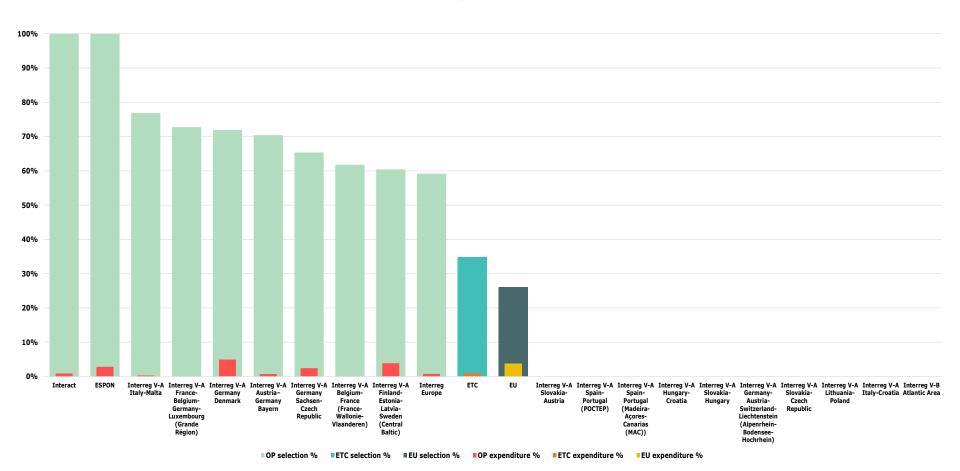
#### **Demonstration of new functionalities**

- Expenditure and selection data
- Time series and more visualisations





#### Rate of selection and expenditure at 31 12 2016



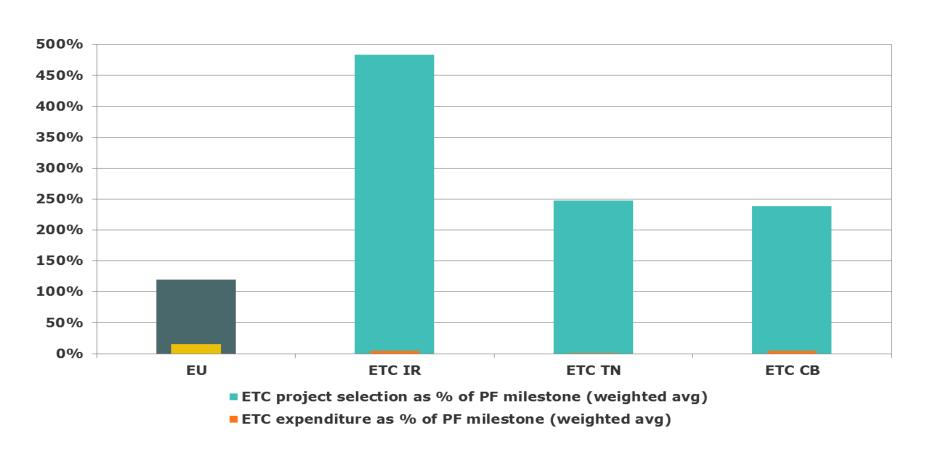
<sup>\*</sup> Calculation based on total (EU plus national) eligible cost and total expenditure declared.



<sup>\*\*</sup> Only ten highest and ten lowest values are shown.



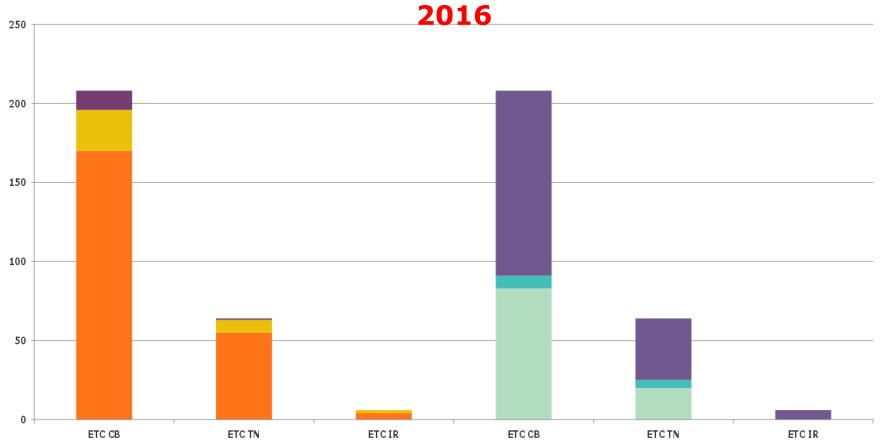
### Rate of project selection and expenditure as share of Performance Framework milestones at 31 12 2016







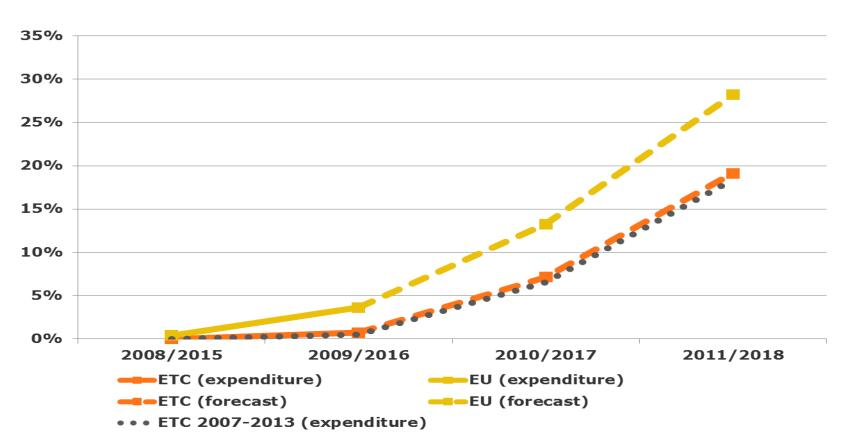
## Rate of project selection and expenditure as share of milestone (low and high performers, no. of PA) at 31 12



■Expenditure <5% ■5%< Expenditure <25% ■Expenditure >25% ■Eligible cost of sel proj <30% ■30%< Eligible cost of sel proj <100% ■Eligible cost of sel proj >100%



#### INTERREG 2014-20 vs 2007-13







#### Links

- ESIF ODP: <a href="https://cohesiondata.ec.europa.eu/">https://cohesiondata.ec.europa.eu/</a>
- VIDEO: <a href="https://youtu.be/tK9nYjuMrBM">https://youtu.be/tK9nYjuMrBM</a>
- Q+A: <u>http://ec.europa.eu/regional\_policy/en/faq/ab</u> <u>out\_open\_data/</u>
- E-mail: regio-webmaster@ec.europa.eu

