

Can keep support evaluation?

Indicators and data collection

3 March 2017 | Florence, Italy

🥑 @InteractEU @keep_eu

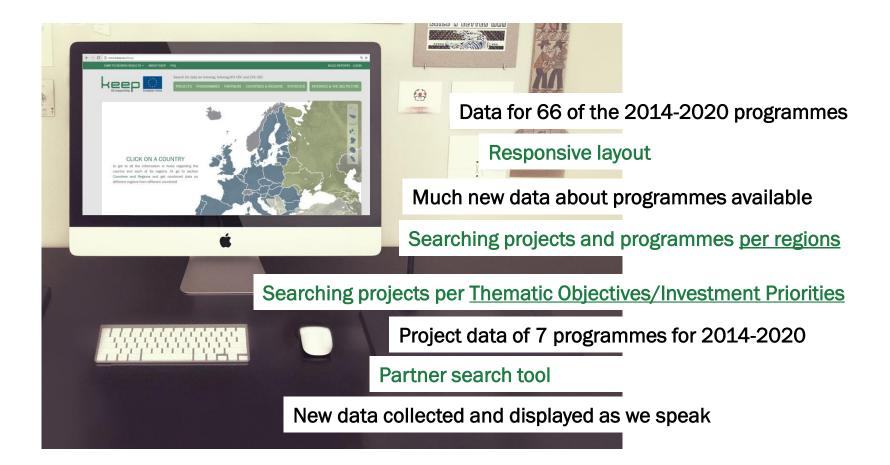
Linda Talve Interact Programme



European Regional Development Fund

KEEP: Online data on Interreg and ENI

New user interface of KEEP launched in December 2016




KEEP: Programme data



Find in KEEP / Programmes:



Look for the programme MED 2007-2013. What is the percentage of its projects that are featured in KEEP?



Answer: 100 %

Find in KEEP / Projects:



How many projects are there so far in KEEP for the period 2014-2020 in Interreg, Interreg-IPA cross-border and ENI cross-border?





Find in KEEP / Projects



1. Find the <u>networking</u> projects from period <u>2007-2013</u> classified in KEEP as '<u>Clustering and economic</u> <u>cooperation</u>' with <u>partners in the Netherlands</u>. How many are there? Answer: 9 projects

2. What was the average budget of these projects?



Answer: 1,381,045 €


What's to come

- Fine-tuning of website and procedures
 - New output library
 - Automatic thematic assignment
 - Pre-formatted links
 - Automatic language assignment and one landing page per EU language + Norwegian
- Data collection
- Search for new functions



Discuss in tables:

What kind of data would be needed in KEEP to support the programmes in the evaluation work?





Cooperation works

Contact: keep.support@interact-eu.net Linda Talve, linda.talve@interact-eu.net



European Regional Development Fund