

The new keep

Session 'The new website, functions and processes' 29 November 2016 | London, United Kingdom @InteractEU

Interact Programme





European Regional Development Fund

After this session you will...

...understand all the different kinds of information available in the new KEEP.



...know how to work with the data in the new KEEP.

...be able to export a report with the relevant data for **your** needs.




Three exercises coming up

Exercise 1: Data by programme

Exercise 2: Advanced search

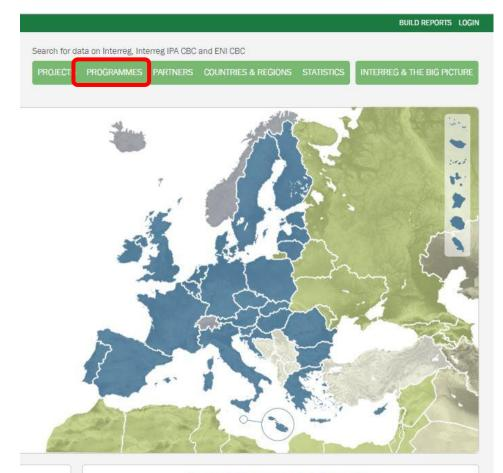
Exercise 3: Creating a report



URL: http://31.14.141.33:10880/keep/



Exercise 1: Programmes



UNDERSTAND PROGRAMMES

How many projects there are per type of programme? And per programme? And overall? And what







How many projects were there in total during the period 2007-2013 in Interreg, Interreg-IPA cross-border and ENPI cross-border?




Answer: 10,494 projects



Find in KEEP / Programmes:



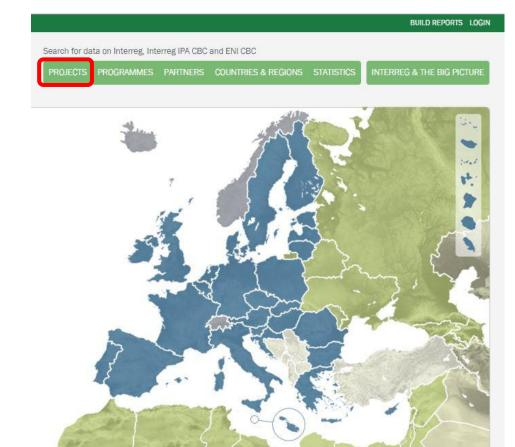
Look for the programme 2014 - 2020 INTERREG V-A Germany - The Netherlands. What is the percentage of its projects that are featured in KEEP?



Answer: 66%



Exercise 2: Projects



UNDERSTAND PROGRAMMES

How many projects there are per type of programme? And per programme? And overall? And what





Find in KEEP / Projects



1. Find the <u>networking</u> projects from period <u>2007-2013</u> classified in KEEP as '<u>Clustering and economic cooperation</u>' with <u>partners (LP or PP) in London, UK</u>.

How many are there? Answer: 4 projects

2. What is the average budget of these projects?



Answer: 1.000.320,64 €



Exercise 3: Creating a report



Start by logging in to your KEEP account.







You are asked to explain, mainly with charts and tables, the thematic concentration of territorial cooperation projects dealing with 'Climate change and biodiversity' in your country, and also the chart of projects per thematics.



So...



Preparations for a report I:



Start by getting statistics for your own country.

Create and save the following graph:

- Projects per thematics (save the chart)



Preparations for a report II:



Then get the heat map and project table for your own country.

Create and save the following map/table:

- Thematics 'Climate change and biodiversity'
- Lead partners of your country

Save the partner map and the project table.





Now, let's create the report!



A brief intro to Countries & regions, Interreg & the big picture and Partner search



Now, let's see where we got!



How many Interreg <u>programmes</u> were there in 2000-2006? Answer: 84 programmes

And how many Interreg <u>projects</u> were there in 2000-2006? Answer: 10,267 projects

What percentage does KEEP cover of these? Answer: 98% of the programmes and 73% of the projects

How many projects in KEEP have the word <u>'fish'</u> in any of the fields Project name; Project acronym; Lead partner; Project partner; Project description; Project expected results or Project achievements? Answer: 389 projects



Well done!

Thank you for participating.

