Interreg Europe



Co-funded by the European Union

Organisations database and current developments

Aleksandra Niechajowicz Dell'Ambrogio

Senior Finance Officer | Interreg Europe Secretariat

18 April 2023 | 20 Minutes

IT Tools and Monitoring Systems Network

Follow us on social media



Content

- 1. Organisations database
 - pros, cons, headaches
 - solution? under development
- 2. Partner **reporting/ control**
 - Similar to JEMS
 - Supporting documents and GDPR
 - Sample generator





Organisations database

Why?

Previously: organisations created in each application form

=> list of organisations with slightly different "doubles"

=> how to count indicators per organisation?

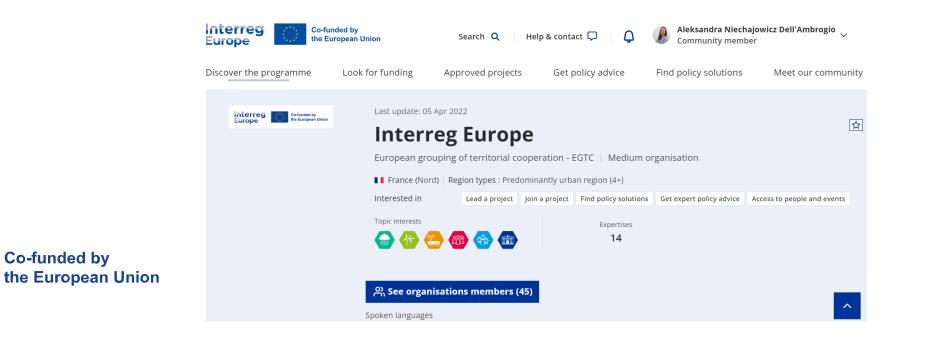


Organisations database imported to the **website** => users link their community profiles to an already existing organisation or create a new

one

Interreg

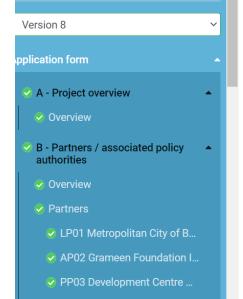
Europe



What?

In **Portal** => applicants select an already existing organisation or create

a new one



ICUU66 - MICKUPUTURE

B. Add organisation to the project

Org	anisation role
P	Partner
Cou	intry
It	aly (Italia)
Nan	ne of organisation
A	rt
	Emilia-Romagna Development Agency (ART -ER) (ART-ER S.Cons.p.A.)
	Friends of the E art h Onlus (Amici della Terra Onlus)
	International Association of Earthen Cities (Associazione Internazionale Città della Terra Cruda)
	Chamber of Commerce of Bari (Camera di Commercio, Industria, Art igianato e Agricoltura di Bari)
	Chamber of Commerce of Matera (Camera di Commercio Industria Artigianato Agricoltura di Matera)
	Chamber of Commerce of Cremona (Camera di Commercio Industria Artigianato Agricoltura di Cremona)
	Chamber of Commerce of Arezzo-Siena (Camera di Commercio, Industria, Artigianato e Agricoltura di Arezzo-Siena)



Co-funded by the European Union

What?

To **limit** the creation of doubles and incorrect information:

- Name suggestion while typing
- Name, country, NUTS, legal status blocked



Result (current situation)

Pros:

Single list of organisations,
projects partners linked to the
same institution => more
meaningful indicators and
communication



Edit organisation

Details	Projects		
This org	janisation is ir	volved in these projects:	
		RES as Partner onsible mining policies and raw materials resilience in EU reg	ions
		CER as Partner MoBility acRoss europeAn CitiEs and subuRbs	
	D128 - GH2M	<i>as</i> Partner e deployment of green hydrogen mobility in EU regions	
		MEU as Partner ence, Technology, Engineering, and Mathematics in Europe	

Result (current situation)

Cons:

- Still doubles

created

Organisations

+ Create organisation

Name	Address	City	Postal co
Bucharest Ilfov Regional Development Agency	163 Mihai Eminescu, 2nd floor, 2nd district, Bucharest	Bucharest	020076
Bucharest-Ilfov Regional Development Agency	Mihai Eminescu 163	Bucharest	20076
Bucharest – Ilfov Regional Development Agency (BI-RDA)	163 Mihai Eminescu, 2nd floor, 2nd district	Bucharest	20076
3			



Result (current situation)

Cons:

- a lot of work for the SysAdmins (correcting typos, legal status and name changes etc.)
- any change to the organisation is applied to all projects and in all application form versions



Problem

How to reconcile:

- List of unique partners
- JS not being involved in partner name changes
- Partners able to change the organisation name at all times
- Mitigate the risks linked to users changing organisation data in other projects
- Partners who selected same organisation, now disagreeing on the name
- Keeping old organisation name in the old versions of the AF in case of legal succession



Solution

- 1. Clean the organisation list (**merge clear duplicates**) involved in recommended projects
- 2. Add **project dependent** fields:
 - Department
 - Department address



Solution

- 3. Make the **partner name editable** to project users
 - Focus on UX to prevent unwanted changes
 - Automatic notification to other project users and JS officers
- 4. **Link new organisation** with the old partner in case of legal succession (all budget and activities data are kept)



Solution

- 5. Potentially more cleaning done by COM unit (?)
- 6. Potentially a cleaning of organisations involved in recommended projects after each call
- 7. Accept that the **result will not be 100% correct**



Other actions we considered

- 1. Using VAT as unique identifier more consistently
 - Pre-formatting VAT fields
 - Blocking creation of new organisations with same VAT no
- 2. Adding other identifiers (PIC)
- 3. Blocking the creation of new organisations
- 4. Cleaning the entire organisation list



Partner reporting/ control

Close to JEMS

(not only visually)



01C0003 - ORIGINN	
Partner reports	
Financial reports 🔹	
Policy reports •	
Version 6 (APPROVED) ~	
Compare versions	
Version 5 (APPROVED) ~	
Compare	
Application form	
E Conditions	
E Assessment & Decision	
Request for changes	

So ORIGINN / Partner reports / Financial reports "Government of Catalonia - Department of Climate Action, Food and Rural Agenda" / Report 1 (Semesters 1–1)

Report identification	Activity summary	😢 List of expenditures	8 Procurements	Sinancial overview	📀 Submit	
Report n	umber 1					
Project ac	ronym ORIGINN					
Proje	ct title Economic ar	Economic and social transformation in rural areas through industrial innovation, emphasis in agri-food sector				
Application form v	ersion 3	3				
Partner n	umber 1					
Partner	name Government	Government of Catalonia - Department of Climate Action, Food and Rural Agenda				
Partne	er until -					
Legal	status Public					

Reporting period start

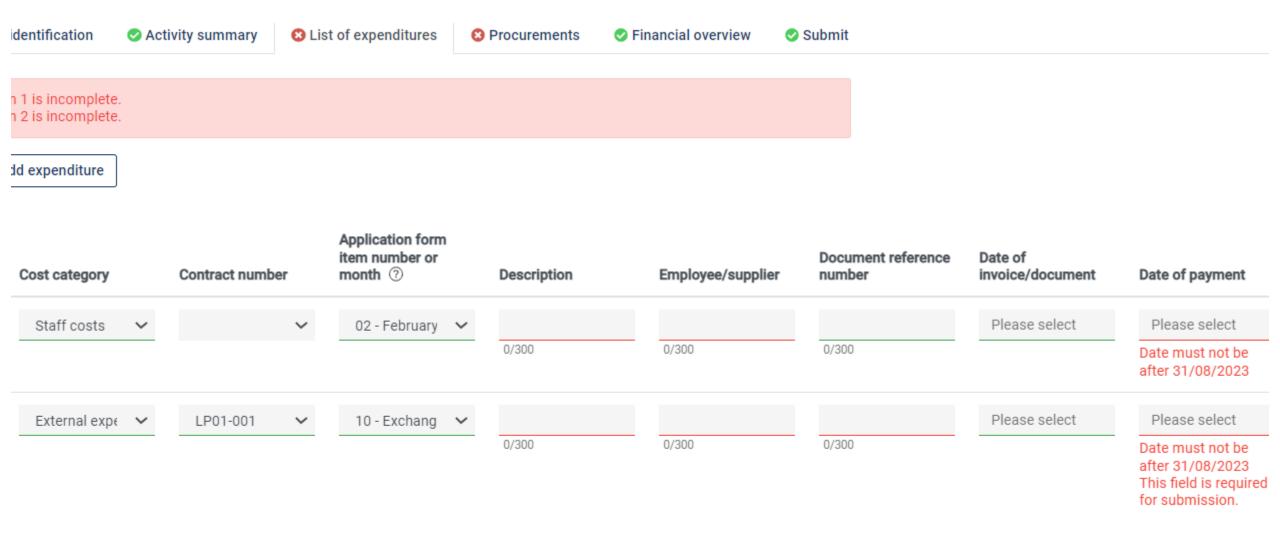
Reporting period end

Semester 1 (begins on 01 March 2023)

 \sim

Semester 1 (ends on 31 August 2023)

 \sim



nditures 📀 Procurements 📀 Financial overview 📀 Submit

Currency		Exchange rate	Total amount declared (including VAT)	Total amount declared in EUR	Total amount certified by controller	In case of correction, error related to	
Euro	~	1.00000	500.00	500.00	0.00	0/300	Û
Euro	~	1.00000	0.00	0.00	0.00	0/300	Û

eport identif	ication	Activity sun	nmary	😢 List of exp	enditures	8 Procureme	ents 📀	Financial over	rview 🧧	Subm	it				
Contract L	LP01-001: Y	ou are only req	uired to list	subcontracts	of at least 50	0,000 EUR excl. \	VAT.								
+ Add proc	urement														
Contract number	Contract name	Reference number	Contract date	Contract type	Contract amount (excl. VAT) in EUR	Above EU threshold	Procedur applied	e Supplier name	Supplier VAT number		tner's nments	Controller's comments	Created in	Last changed	
LP01- 001				Services	10,000.00	Yes							2	11/04/2023	Delete

Procedure types

Open Procedure

Any interested supplier may respond to an advertisement in the OJEU (or another publication if below EU thresholds) by submitting a tender/offer.

Restricted procedure

Any interested supplier may respond to an advertisement in the OJEU (or another publication if below EU thresholds) From those a selection is made to submit a tender/offer.

Competitive procedure with negotiation

Any interested supplier may respond to an advertisement in the OJEU. From those a selection is made and invited to submit an initial tender/offer. The contracting authority may then open negotiations with the potential suppliers to seek improved offers.

Contract number	LP01-001
Created in	2
Last changed	11/04/2023

Contract name		Reference number				
0/100		0/100				
Contract date	Contract type		Contract amount (excl. VAT) in EUR			
Please select	Services	~	10,000.00			
Above EU threshold						
Yes				~		
Procedure applied						
Please select				~		
Supplier name		Supplier VAT number				
0/100		0/100				
Sub contract(s) + Add subcontractor						

Partner expenditure overview

Cost category	Total partner budget	This report	This report - certified	Total reported so far	% of partner budget used	Remaining budget
Preparation costs	17,500.00	17,500.00	0.00	17,500.00	100.0%	0.00
Staff costs	170,615.00	500.00	0.00	500.00	0.3%	170,115.00
Office and administration	25,592.00	75.00	0.00	75.00	0.3%	25,517.00
Travel and accommodation	25,592.00	75.00	0.00	75.00	0.3%	25,517.00
External expertise and services	147,801.00	0.00	0.00	0.00	0.0%	147,801.00
Equipment	0.00	0.00	0.00	0.00	0.0%	0.00
Infrastructure and works	0.00	0.00	0.00	0.00	0.0%	0.00
(Net revenue)	0.00	0.00	0.00	0.00	0.0%	0.00
Total	387,100.00	18,150.00	0.00	18,150.00	4.7%	368,950.00

Partner expenditure breakdown per source of funding

Please note, that changing entries in "List of expenditures" and also the net revenue in the "Partner expenditure overview" table will reset the contribution.

	Total	ERDF / NO	Total partner contribution	Partner contribution from public sources	Partner contribution from private sources
Declared by Partner	18,150.00	14,520.00	3,630.00	3,630.00	0.00
Certified by FLC	0.00	0.00	0.00	0.00	0.00



Upload of supporting documents

Under discussion/ development

- By cost category, not individual LoE items
- Tags vs pre-set folders
- Sensitive data protection



Sample based control

- Interreg Europe own sampling methodology
- Sample generator included in the system (under development)
- Control documents incl. checklist in the system



Time for questions



Follow us on social media



SLIDE 28





Co-funded by the European Union

Thank you!

Follow us on social media

f 🎐 in 🖻 🞯

Title of Event Location