

Welcome and Introduction

Annual accounts – piece of cake or a deal breaker ?

21 March 2018 | Florence, Italy

Malgorzata Zdunek, Interact





European Regional Development Fund



Objectives

- to learn from others on best practices implemented;
- to familiarise yourselves with ways challenges could be overcome;
- to identify ways the process of submission of annual accounts for the programme can be improved.



Who is here?





Interreg V - A: 24

IPA CBC – 4

Interreg VB (TN): 6

Interreg VC (IN): 2

TESIM

Urban Initiative Actions



Interreg Implementation until the end of 2017 – State of play

Annual accounts – piece of cake or a deal breaker ?

21 March 2018 | Florence, Italy

Malgorzata Zdunek, Interact





European Regional Development Fund

ABC's

INSTRUMENT



INTERREG 2014-2020 1 .0.1 OF THE € BILLION 2% OUT OF COOPERATION 8 PROGRAMMES OF THE TOTAL COHESION POLICY **E BILLION FOR** BUDGET GOALS OF **COHESION POLICY EU COHESION** (2013 PRICES) POLICY CROSS-BORDER ▶TRANSNATIONAL ▶INTERREGIONAL INTERREG VC **INTERREG VA** INTERREG VB COOPERATION COOPERATION 60 PROGRAMMES 5 PROGRAMMES **INTERNAL BORDERS** € BILLION - INTERREG EUROPE COOPERATION - INTERACT PROGRAMMES **INTERREG IPA** - URBACT INSTRUMENT FOR — ESPON PRE-ACCESSION € MILLION 2.10.5 **INTERREG ENI EBILLION** EUROPEAN 16 € BILLION NEIGHBOURHOOD

E MILLION

Source: InfoRegio



Adopted programmes and status of designation of authorities by 31 December 2017

ETC	Total No of programmes adopted	No of designated authorities	Total allocation of adopted programmes, MEUR		Total initial pre- financing paid, MEUR
			Total funding	Union support	(CBC, TN, IR) **cumulative, excl. IPA CBC
2014	18	0	3 026	1 981	19.7
2015	67 (incl. IPA, PEACE, ESPON, URBACT)	6	9 927 *9 484	7 714 *7 337	164.9
2016	1 (IPA CBC Italy- Albania, Montenegro)	17	92.7	78.8	184.7
2017	0	39			n/a

*without IPA CBC. Source: EC.

** PF paid to IPA CBC – 94.2 MEUR.



Analysis of 2015/2016 budgetary implementation

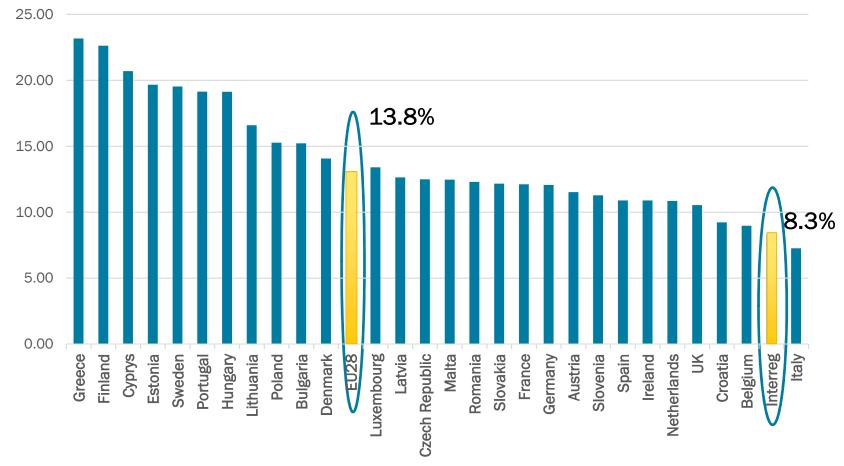
• Delays in implementation

Main reasons for delays in implementation

- Late adoption of the main legal issues
- New designation process for MAs/CAs delays at national level
- Additional requirements introduced by the new regulations (e.g. fulfilment of ex-ante conditionalities, common strategy and stronger coordination requirements)
- Absence of a deadline for automatic decommitments at the end of 2016
- Closure of 2007-2013 programming
- Very slow submission of payment applications as compared to their forecasts



Regional Policy 2014-2020 EU payment rate, 2017, %



Source: Regional Policy 2014-2020 EU payment details, Cohesion Data

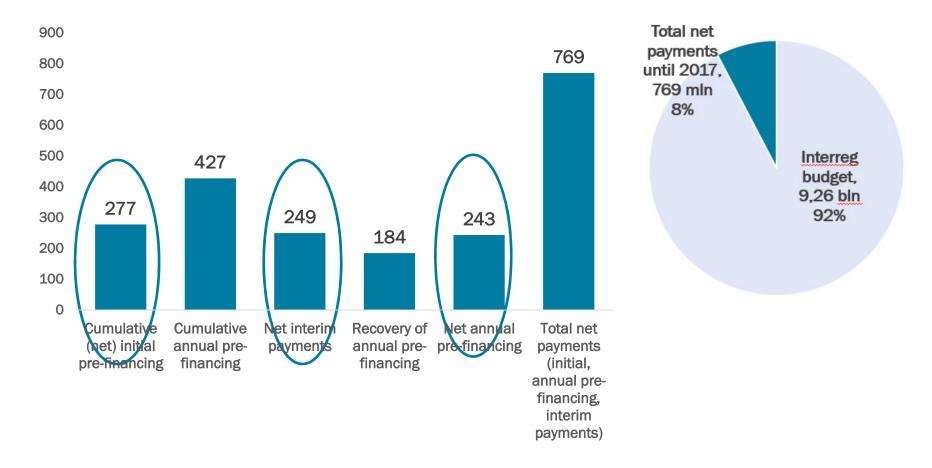


What is counted in payment rate?

- Cumulative initial pre-financing 3% of the amount of support from the Funds (3 instalments, 2014-2016)
- Cumulative annual pre-financing certain % of the amount of support from the Funds, paid annually between 2016 2023
- Net interim payments interim payment claims submitted plus annual pre-financing covered by expenditure
- Recovery of annual pre-financing balance of annual accounts, offsetting positive balance against future annual pre-financing
- Net annual pre-financing cumulative annual pre-financing diminished by recovery of annual pre-financing



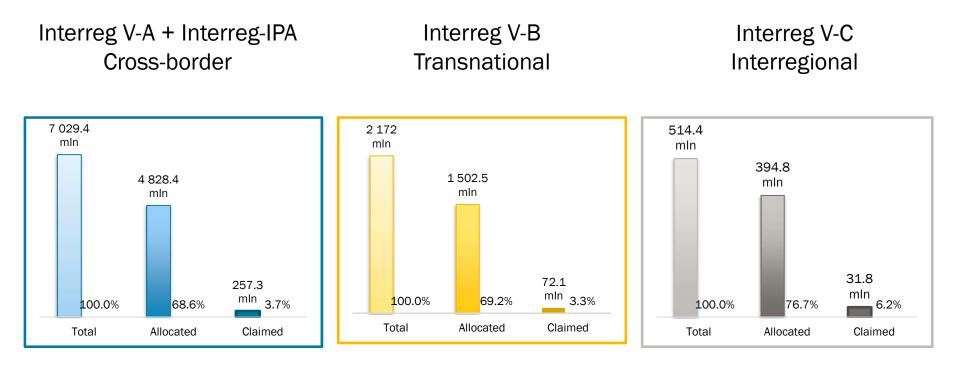
Interreg payment details, 2017, mln EUR



Source: Regional Policy 2014-2020 EU payment details, Cohesion Data



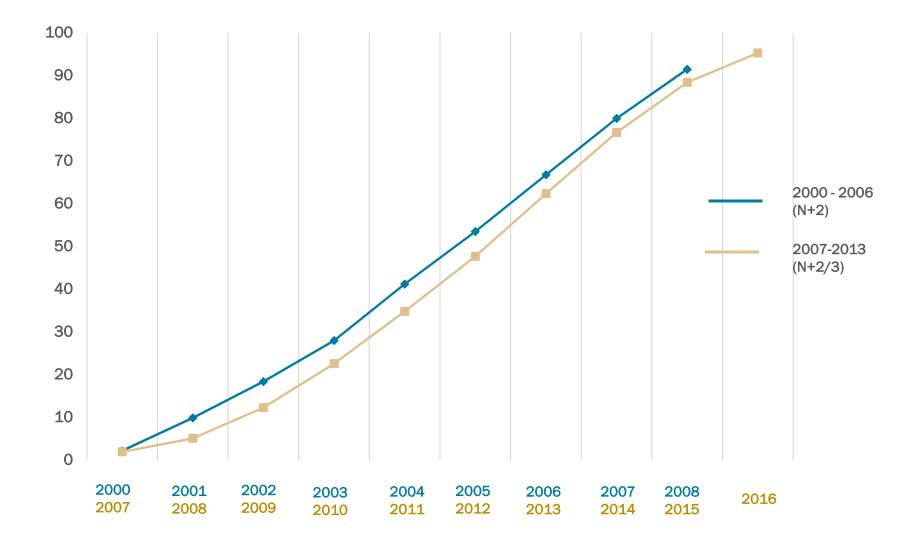
Interreg implementation until Dec 2017



Source: Regional Policy 2014-2020 EU payment details, Cohesion Data

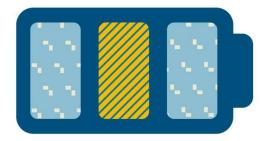


ERDF absorption rate, EU28





February 2018. State of Play of Annual Accounts submission





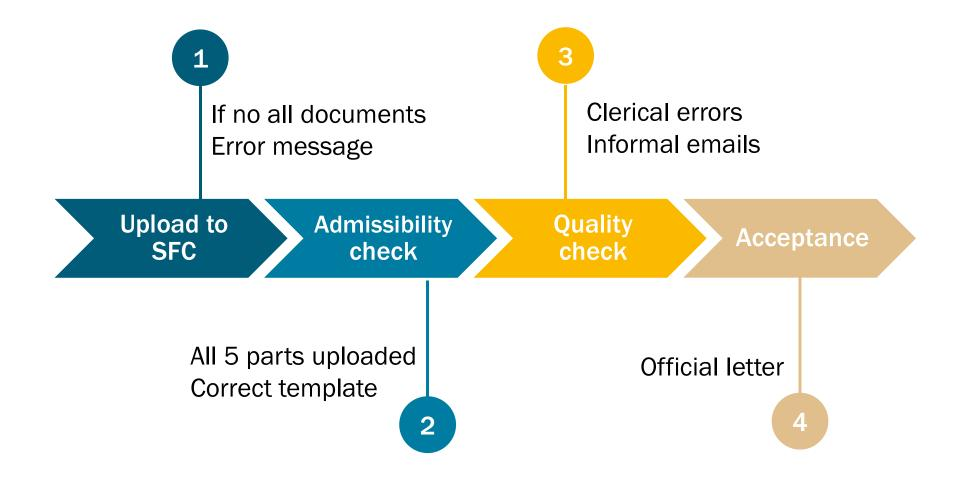
15 February 2018 – annual accounts submissions

- 28 non-zero Interreg annual accounts submitted
- Including 3 IPA CBC programmes
- 2 requests of extension of the deadline (till 1 March)
- Extensions asked due to audit work not finalised within deadline



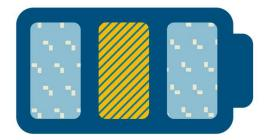


Annual accounts – process at the EC





What did you say during registration to the event?





What went smoothly?

- We had only zero accounts till now
- The idea was clear to us
- We did not have any irregularities
- Clear guidance / template on Management Declaration and Annual Summary
- Our e-system allows easy access to all needed data
- Establishment of calendar of actions for MA/CA/AA
- No audit of operations as only lump sums claimed
- ...Nothing went smooth!





Main challenges

- To guess what COM means with certain columns headers
- Audit of accounts for the first time
- Complexity, administrative burden, poor SFC guidance
- Treatment of irregularities
- Coordination, timing, not respecting deadlines, sharing the common understanding, consistency of documents
- Different authorities in different countries with different workflow
- Decision on a) to declare less costs or b) to have 2 samples and tight schedule for auditors



Desired changes

- Timing, prolong the deadline for submission
- Harmonised vocabulary (wording used by COM), need of more clarity on what to include
- We need to improve our own internal procedures
- The alignment of N+3 and annual accounts
- Entry of payment to beneficiaries (Appendix 1, column C) should be skipped
- Integrated data collection and reporting system for all with automatic download of data to accounts
- Analysis of the necessity of annual accounts
- ... let's skip the annual accounts!

Future	
=	



Cooperation works

All materials will be available on:

www.interact-eu.net



European Regional Development Fund



Upcoming Interact events

- Simplified costs options in practice 5

 6 April, Turin
- Programme management for beginners 24 – 25 April, Budapest
- National control (FLC) workshop 8 9 May, Dubrovnik
- Audit Authorities network meeting 29

 30 May, Valencia
- Annual accounts with COM representatives – September

