


# Perspectives for a Better Governance Network in Interreg & beyond

Interact Capitalisation Conference 08 June 2017 I Rome

Jörg Mirtl
Interact Programme







#### **Table of Contents**

- 1. Introduction
- 2. Assessment of TO11
- 3. Targets of the network
- 4. Questions
- 5. Next steps



## Introduction

Why is institutional capacity relevant?



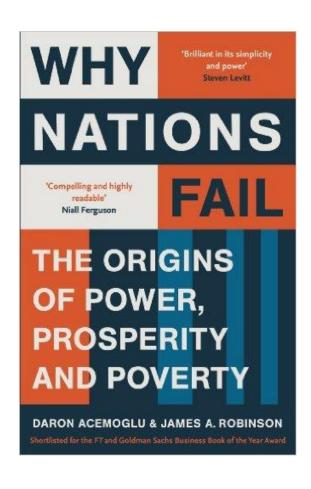


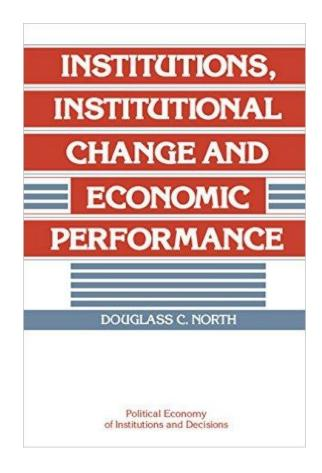
« Les institutions peuvent, si elles sont bien construites, accumuler et transmettre la sagesse des générations successives. »

Jean Monnet: Mémoires (1976)



# **Examples of relevant literature in New Institutional Economics**



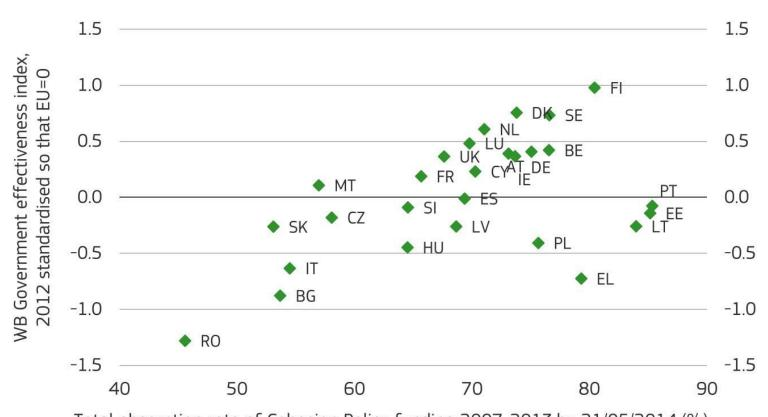


| QoG rank<br>(European<br>Union) | Country        | Combined<br>QoG score | Equivalent non-<br>European Union<br>country |
|---------------------------------|----------------|-----------------------|--|
| 1                               | Denmark        | 1.978                 | Switzerland                                  |
| 2                               | Sweden         | 1.915                 | Switzerland                                  |
| 3                               | Finland        | 1.909                 | Switzerland                                  |
| 4                               | Netherlands    | 1.834                 | New Zealand                                  |
| 5                               | Luxembourg     | 1.747                 | Canada                                       |
| 6                               | Austria        | 1.701                 | Australia                                    |
| 7                               | United Kingdom | 1.628                 | Singapore                                    |
| 8                               | Ireland        | 1.628                 | Singapore                                    |
| 9                               | Germany        | 1.620                 | Singapore                                    |
| 10                              | France         | 1.403                 | United States                                |
| 11                              | Belgium        | 1.368                 | Barbados                                     |
| 12                              | Malta          | 1.268                 | Japan  |
| 13                              | Spain          | 1.103                 | Chile  |
| 14                              | Portugal       | 1.084                 | Chile  |
| 15                              | Cyprus         | 1.077                 | St Lucia                                     |
| 16                              | Estonia        | 1.043                 | St Lucia                                     |
| 17                              | Slovenia       | 0.994                 | Israel                                       |
| 18                              | Czech Republic | 0.826                 | Uruguay                                      |
| 19                              | Hungary        | 0.759                 | South Korea                                  |
| 20                              | Slovakia       | 0.651                 | Botswana                                     |
| 21                              | Latvia         | 0.608                 | Costa Rica                                   |
| 22                              | Greece         | 0.574                 | Cape Verde                                   |
| 23                              | Lithuania      | 0.563                 | Cape Verde                                   |
| 24                              | Poland         | 0.552                 | Qatar  |
| 25                              | Italy          | 0.480                 | South Africa                                 |
| 26                              | Bulgaria       | 0.101                 | Panama                                       |
| 27                              | Romania        | 0.059                 | India  |

# Quality of Governance inside the EU – compared to outside the EU

(Charron, N., Dijkstra, L., and Lapuente, V. (2014), 'Regional Governance Matters. Quality of Government within European Union Member States', *Regional Studies*, 48/1: 68-90, , p. 71)





Total absorption rate of Cohesion Policy funding 2007-2013 by 21/05/2014 (%)

Source: World Bank and SFC

Absorption of Cohesion Policy funding and Government effectiveness, 2014 (European Commission 2014b: 175)



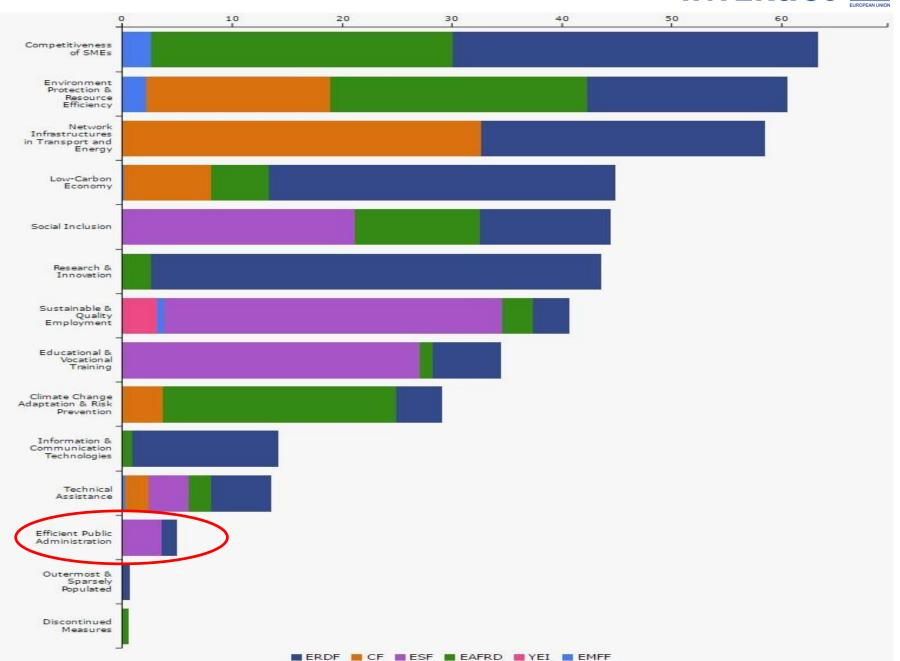
## **TO11** in the ESIF

#### A quantitative assessment

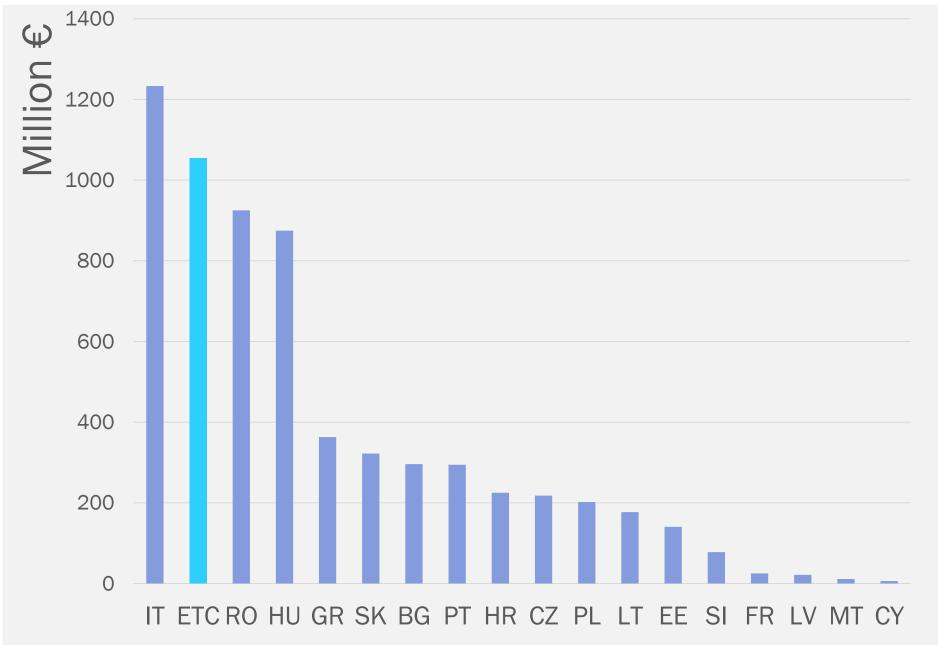




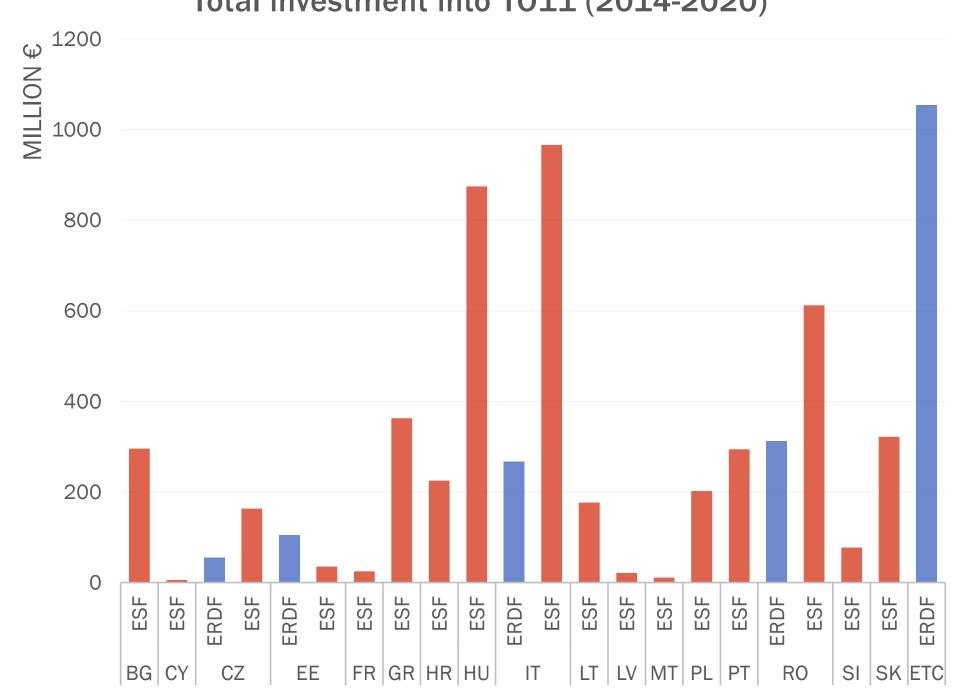




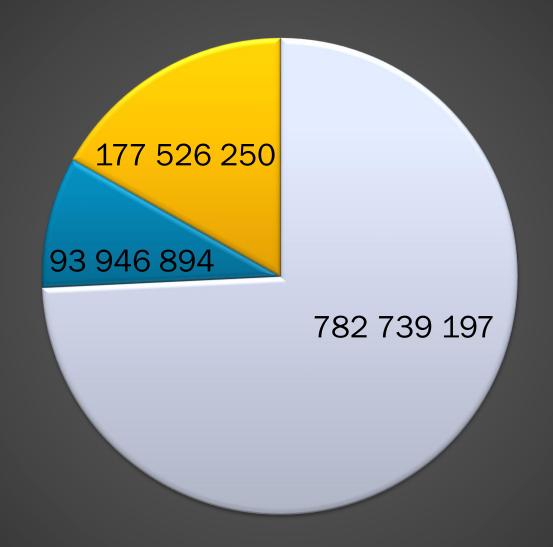
#### **EU investment into T011 in € (ESF + ERDF, 2014-2020)**



#### **Total investment into T011 (2014-2020)**

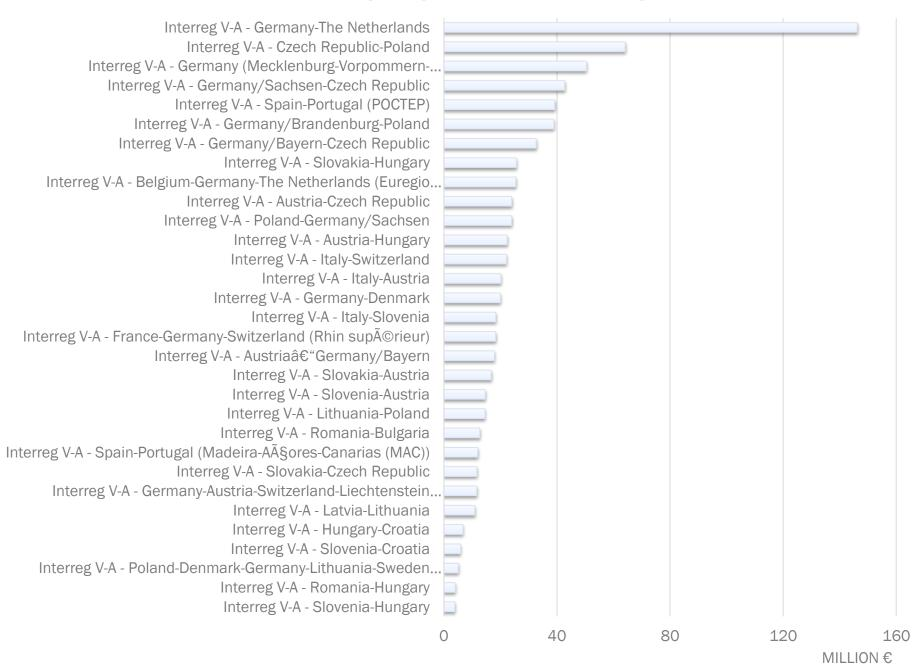


# Interreg investment into TO11

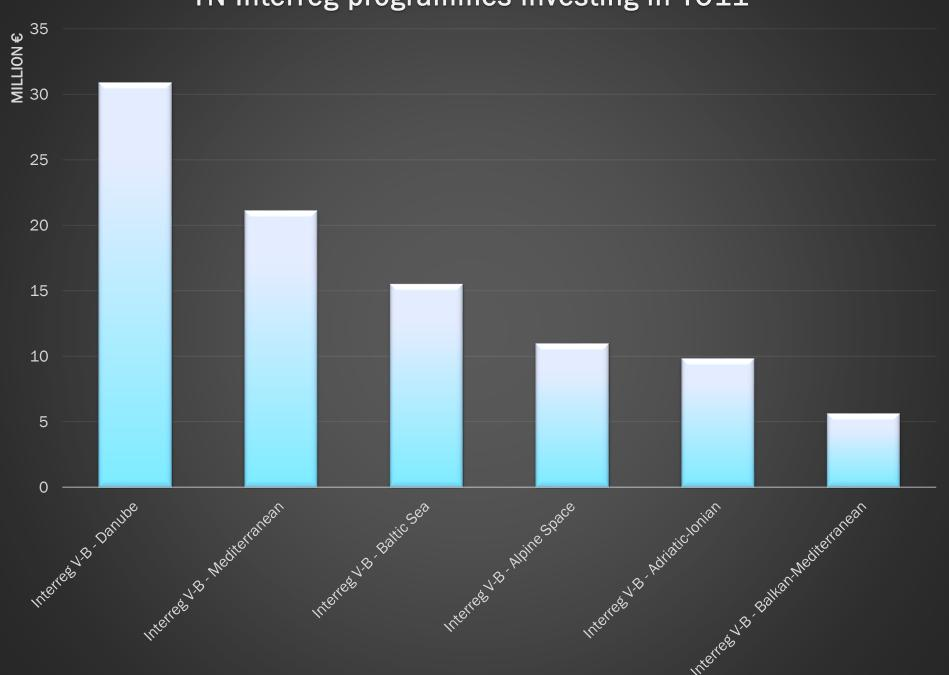


■ Interreg A ■ Interreg B ■ Interreg C

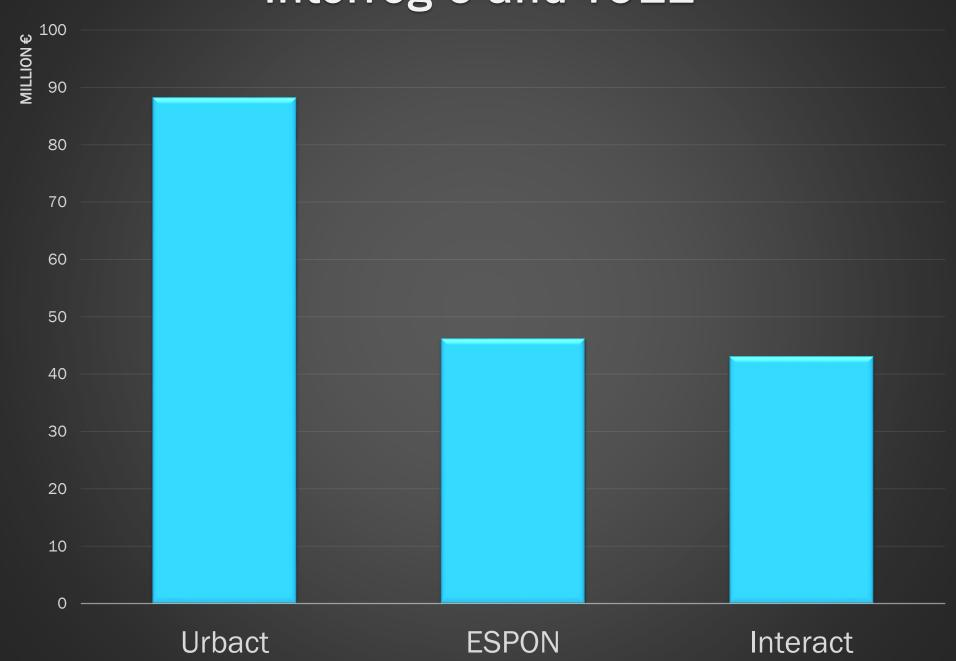
#### CBC Interreg programmes considering TO11



TN Interreg programmes investing in TO11



# Interreg C and TO11





# Targets of the network

 What could the network deliver in terms of capitalisation?







# What would you expect from a TO11 network?

- Learning more about institutional capacity (project presentations, academic experts) and its role for economic, social, and territorial cohesion
- Establishing a sustained exchange of experience of programme managers dealing with institutional capacity
- Sharing experience about challenges and opportunities
- Formulating a common policy paper with recommendations to highlight the importance of institutional capacity as pre-condition for investment



# What would you expect from a TO11 network?

- Establishing an exchange with mainstream programmes (esp. ESF OPs)
- Knowledge exchange in relation to specific topics relevant for TO11
- Exchange with actors outside the EU regional policy scope e.g. enlargement & neighbourhood, development aid, OECD, World Bank, ...
- Exchange with thematic coordinators in the EU macro-regional strategies or other EU strategies

Promote outcomes



# **Questions**

What can be done?





## **Questions**

- In your opinion, what are the main challenges when it comes to projects in the field of institutional capacity?
- Which are the specific needs in this field for programmes?
  - Increasing the number of projects with high quality
  - Securing project's results
  - Coping with the variety of policy fields dealt with under TO11
  - Reaching out to mainstream policies
  - Identify specific practices and approaches in this field

• ...



# **Next Steps**

How to proceed?





## **Next Steps**



 Workshop at the European Week For Cities and Regions (aka Open Days):

"Better institutions for more resilient regions and cities"

- Date of the workshop: 10 October 2017
- Time: 14.30-17.00
- Venue / room: 10/10 at 14:30 in room 1B at Centre Borschette, Brussels
- Questionnaire?
- Define outputs for 2018
- Network meetings in 2018?



## **Cooperation works**

All materials will be available on:

www.interact-eu.net

